

# Usmarapride (SUVN-D4010), 5-HT<sub>4</sub> Receptor Partial Agonist for the Treatment of Cognitive Disorders

## **Phase-2 Ready Clinical Candidate**



#### Suven Life Sciences Ltd

Serene Chambers, Road-5, Avenue-7, Banjara Hills, Hyderabad-500 034, India.

Contacts: jasti@suven.com, nvsrk@suven.com



## **Usmarapride: Non-Clinical Overview**

- Orally bioavailable with good brain penetration
- Good correlation between affinity, free fraction and efficacy
- Clean in hERG and phospholipidosis assays
- No adverse effects on ECG in dog telemetry study
- Robust efficacy in animal models of cognition and depression
- Increases neuro-protective sAPP levels in rat brain showing disease modifying potential for Alzheimer's disease (AD)
- Increases acetylcholine levels in the brain demonstrating neurochemical basis for symptomatic benefits in disorders associated with cognitive deficits
- Well tolerated in 6 months rat and 9 months dog toxicity studies with wide margin of safety
- No genotoxic or teratogenicity liability



## **Usmarapride: Clinical Overview (Phase-1)**

- Safe and well tolerated in healthy subjects (adult male, female, and elderly)
- Excellent human pharmacokinetics suitable for once a day oral treatment
- Dose proportional increase in exposures at steady state
- Steady state concentrations were attained on the third day after once a day oral dosing
- Food, gender and age has no effects on human pharmacokinetics of Usmarapride

Clinicaltrials.gov: NCT02575482 and NCT03031574



# **Usmarapride: Medicinal Chemistry & Intellectual Property**

#### **Medicinal Chemistry**

Usmarapride is innovatively designed, best in class clinical candidate

- BCS class I non-hygroscopic crystalline oxalate salt
- Favorable physicochemical and biopharmaceutical properties
- Log P, 2.9 and pKa, 8.4

## **Intellectual Property**

• Patents have been granted in all major world markets



## **Usmarapride:** *In Vitro* Efficacy

#### In Vitro Potency and Selectivity

- Showed binding affinity ( $K_i$ ) of 23.9 nM in radioligand binding assay with EC<sub>50</sub> of 32.0 nM ( $E_{max}$ : 69%) towards 5-HT<sub>4</sub> receptor when tested in cell based reporter gene assay
- Devoid of species difference in *in vitro* functional activity (EC<sub>50</sub>) between rat and human
- No significant difference in in vitro functional activity between 5-HT₄ isoforms A, D and E
- Showed minimal binding at 1  $\mu$ M for over 70 target sites including GPCRs, transporters, ion channels, peptides, steroids, second messengers, growth factors and prostaglandins

Company Confidential Copyright © 2021 Suven Life Sciences Limited



## **Usmarapride: ADME Profile**

#### In Vitro

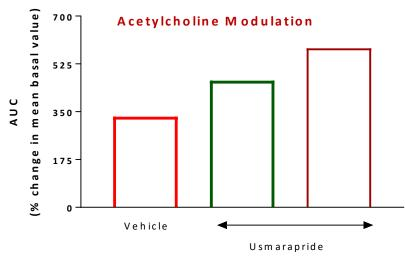
- Highly permeable across the Caco-2 monolayer and is not a P-gp substrate
- Moderately bound to plasma proteins. Metabolism low in human, moderate in rat and dog, high in monkey.
- Does not inhibit CYP1A2, 2A6, 2B6, 2C8, 2C9, 2C19, 2D6, 2E1, and 3A4 enzymes in pooled human liver microsomes
- Metabolism is mediated through CYP3A4 enzyme
- Does not induce enzymes CYP1A2, CYP2B6 and CYP3A4 at tested concentrations
- Likelihood of drug-drug interaction potential of SUVN-D4010 as an inhibitor/inducer is remote
- Metabolites observed in plasma and urine collected from a phase-1 clinical trial were comparable with circulatory metabolites in rat and dog suggesting "No unique metabolite formation in humans"

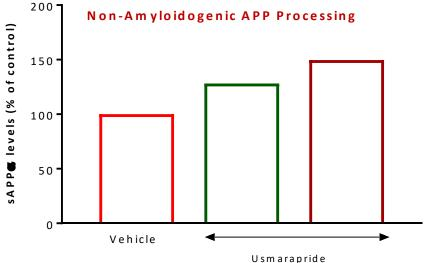
#### In Vivo

- Usmarapride on oral administrations in rat and dog showed rapid absorption with oral bioavailability of 30 and
  72 % respectively
- Showed excellent brain to plasma ratio ( $C_{brain}/C_{plasma} = 4.76$ ) with adequate CSF concentrations in rat



## **Usmarapride: Key Biology Results**





#### **Dose-dependent increase in acetylcholine levels**

Usmarapride increases neurotransmitter acetylcholine dose dependently; Neurochemical basis for pro-cognitive activity

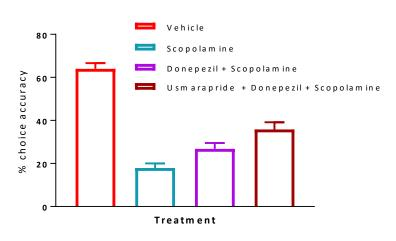
#### Dose-dependent increase in cortical sAPP $\alpha$

Usmarapride increases sAPP $\alpha$  dose dependently; Neurochemical basis for disease modifying effects in Alzheimer's disease

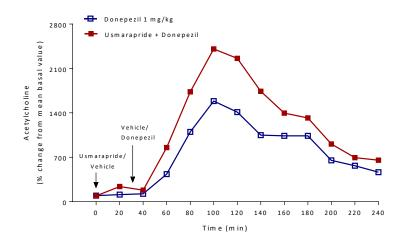


## **Usmarapride: Key Biology Results**

#### T Maze



#### Acetylcholine Modulation



#### **Potentiation of current Standard Of Care (SOC)**

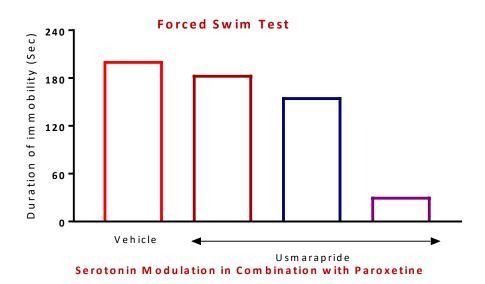
Pro-cognitive effects of **donepezil** were potentiated dose dependently by Usmarapride in behavioral animal models

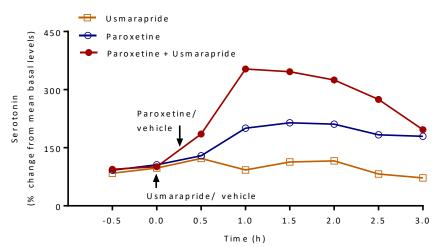
#### **Potentiation of current SOC**

Usmarapride significantly increased effects of **donepezil** evoked acetylcholine levels



## **Usmarapride: Key Biology Results**





#### Antidepressant like effects in preclinical models

A value addition in therapy for Alzheimer's disease

#### Potentiation in effects of current antidepressants

May address the co-morbid depressive symptoms in AD patients



## **Usmarapride: Summary of Safety Pharmacology**

### **CNS Safety**

- No neurotoxic effects in rats (modified Irwin's test)
- No CNS stimulant or depressant effects in rats (Open field assay)
- No effect on motor co-ordination in rats (Rotarod test)
- No effect on sensory motor gating in rats (Acoustic startle response)

#### **Cardiovascular Safety**

- No QT/QTc prolongation up to highest tested dose in freely moving conscious dogs
- Blood pressure (Mean arterial, systolic and diastolic): No effects in conscious dogs or, in anaesthetized guinea pigs

#### **Respiratory Safety**

No significant effect on respiratory parameters in rats

#### **Gastrointestinal Safety**

No significant effect on gastrointestinal system



# **Usmarapride: Summary of Non-Clinical Safety**

#### **Non-Clinical Safety Evaluation**

- Usmarapride was well tolerated in 6 months rat and 9 months dog toxicity studies and demonstrated wide margin of safety
- Usmarapride is non-mutagenic in bacterial reverse mutation (AMES) test and non-clastogenic in *in vitro* chromosomal aberration test in human lymphocytes. Usmarapride is also found to be negative in *in vivo* micronucleus test in mice
- Usmarapride did not show teratogenic potential when tested in rats and rabbits



# **Usmarapride:** Chemistry, Manufacturing and Controls (CMC)

#### **Drug Substance (DS)**

- Well optimized six step scale up process with cost effective commercially available raw materials.
- Manufactured in 5 kg and 10 kg batches in a class 100,000 area for stability, Phase-1 clinical studies and long term animal safety evaluations.
- DS is stable for 6 months under accelerated conditions, 1 year under intermediate conditions, and 5 years under long term storage conditions.

#### **Drug Product (DP)**

- Usmarapride IR tablets were developed and manufactured for in cGMP facility for clinical studies.
  A batch size of more than 100,000 tablets can be manufactured with no change in process for Phase-2 POC study.
- Usmarapride tablets disintegrate within 5 minutes. In dissolution testing, more than 80% of Usmarapride was released within 15 minutes.
- Usmarapride IR tablets are stable for up to tested 48 months at long term storage conditions.



## **Usmarapride: Clinical Profile (Phase-1)**

Usmarapride has been evaluated in Phase-1 clinical studies for its safety, tolerability, and pharmacokinetics evaluation (US-IND; NCT02575482) following single or multiple oral administrations in healthy subjects.

Effect of food, gender and age on the pharmacokinetics of Usmarapride was also evaluated in healthy subjects (US-IND; NCT03031574)

- Well tolerated in young male/ female and elderly subjects. There were neither treatment emergent serious adverse events (SAEs) reported by any subject nor any subject withdrawn from the study
- Excellent human pharmacokinetics for once a day oral dosing
- Attained steady state within 3 days on repeated administrations
- No significant accumulation upon multiple administrations
- Projected human efficacy concentrations are achieved
- Food, gender and age has no effect of on human pharmacokinetics
- Active IND at US FDA